Edwardian Country Farmhouse - Kent TN17

A 16th Century farmhouse, with Edwardian additions and contemporary interior (Kent TN17) 800 sq ft open plan kitchen with bi-fold windows overlooking the garden. Contemporary interior with Arts & Crafts features and parquet flooring 4 acres of garden, including a 60ft derelict Victorian greenhouse, pretty courtyard with weatherboard outbuildings and shoot and stay accommodation

























































































Edwardian Country Farmhouse - Kent TN17

CAROLHAYES





























































Edwardian Country Farmhouse - Kent TN17

CAROLHAYES

020 7482 1555