An imposing residence an hour and a half from London. Primarily Queen Anne, with some Regency features. Interior mainly Georgian with original pine floorbaords and panelled doors painted white, with original locks and keys. 18th century marble fireplaces and a wide oak staircase. Original 16 pane sash windows, butlers sinks and wooden chain flush loos. 13 working fireplaces, some of them Victorian. Ground floor bay windows and French doors open onto a Portland stone terrace. The 7 acres of grounds include 2 fields, an 18th century walled garden, a rose garden with working marbkle fountain, two ponds, an orcahrd and an 18th century barn with tiled roof. Also a brick garage with a tile roof. More photographs coming soon!







CAROLHAYES

020 7482 1555

An imposing residence an hour and a half from London. Primarily Queen Anne, with some Regelect factures Interior many Georgian with original pine floorboards and panelled doors painted white, with original locks and keys. 18th century marble fireplaces and a wide our starcase. Original 16 pane sash windows, butlers sinks and wooden chain flush loos. 13 working fireplaces, some of them Victorian. Ground floor bay windows and French doors open onto a Portland stone terrace. The 7 acres of grounds include 2 fields, an 18th century walled garden, a rose garden with working marbkle fountain, two ponds, an orcahrd and an 18th century




020 7482 1555


Beeches East Sussex EXCLUSIVE

An imposing residence an hour and a half from London. Primarily Queen Anne, with sortie Rise of fact res intrice in Niceorgian with original pine floorbaords and panelled doors painted white, with original locks and keys. 18th century marble fireplaces and a wide oak starcase. Original 16 pane sash windows, butlers sinks and wooden chain flush loos. 13 working fireplaces, some of them Victorian. Ground floor bay windows and French doors open onto a Portland stone terrace. The 7 acres of grounds include 2 fields, an 18th century walled garden, a rose garden with working marbkle fountain, two ponds, an orcahrd and an 18th century













CAROLHAYES


www.carolhayesmanagement.co.uk



CAROLHAYES

020 7482 1555

An imposing residence an hour and a half from London. Primarily Queen Anne, with some Reverse factures into the Coordinate of the Coordina



CAROLHAYES



CAROLHAYES

020 7482 1555

An imposing residence an hour and a half from London. Primarily Queen Anne, with sor is Recent factors and the Ceorgian with original pine floorbaords and panelled doors painted white, with original locks and keys. 18th century marble fireplaces and a wide our starcase. Original 16 pane sash windows, butlers sinks and wooden chain flush loos. 13 working fireplaces, some of them Victorian. Ground floor bay windows and French doors open onto a Portland stone terrace. The 7 acres of grounds include 2 fields, an 18th century walled garden, a rose garden with working marbkle fountain, two ponds, an orcahrd and an 18th century





CAROLHAYES

020 7482 1555

An imposing residence an hour and a half from London. Primarily Queen Anne, with sor is Recent factors and the Ceorgian with original pine floorbaords and panelled doors painted white, with original locks and keys. 18th century marble fireplaces and a wide our starcase. Original 16 pane sash windows, butlers sinks and wooden chain flush loos. 13 working fireplaces, some of them Victorian. Ground floor bay windows and French doors open onto a Portland stone terrace. The 7 acres of grounds include 2 fields, an 18th century walled garden, a rose garden with working marbkle fountain, two ponds, an orcahrd and an 18th century



CAROLHAYES

020 7482 1555

An imposing residence an hour and a half from London. Primarily Queen Anne, with some Reverse factures into the Coordinate of the Coordina



CAROLHAYES

